

## MBRS130L

### **Features**

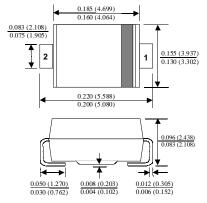
- Compact surface mount package with J-bend leads.
- 1.5 Watt Power Dissipation package.
- 1.0 Ampere, forward voltage less than 395 mv.

# SMB/DO-214AA

COLOR BAND DENOTES CATHODE TOP MARK: 1BL3

### **Ordering**

• 13 inch reel (330 mm); 12 mm Tape; 3,000 units per reel.



# 1.0 Ampere Schottky Power Rectifiers

### **Absolute Maximum Ratings\***

T<sub>A</sub> = 25°C unless otherwise noted

Symbol	Parameter		Value	Units	
lo	Average Rectified Current	@ T <sub>A</sub> = 120°C @ T <sub>A</sub> = 110°C	1.0 2.0	A A	
$V_{RRM}$	Repetitive Peak Reverse Voltage		30	V	
İf(surge)	Non-Repetitive Forward Surge Current 8.3 ms single half-sine-wave Superimposed on rated load (JEDEC method)		40	А	
$R_{\theta JL}$	Thermal Resistance, Junction to Lead **		12	°C/W	
T <sub>stg</sub>	Storage Temperature Range		-65 to +150	°C	
TJ	Operating Junction Temperature		-65 to +125	°C	

<sup>\*</sup>These ratings are limiting values above which the serviceability of any semiconductor device may be impaired.

### **Electrical Characteristics\***

T<sub>A</sub> = 25°C unless otherwise noted

Symbol	Parameter	Test Conditions	Min	Max	Units
I <sub>R</sub>	Reverse Leakage Current	V <sub>R</sub> = 30 V, T <sub>A</sub> = 25 °C V <sub>R</sub> = 30 V, T <sub>A</sub> = 100 °C		1.0 10	mA mA
V <sub>F</sub>	Forward Voltage	I <sub>F</sub> = 1.0 A, T <sub>A</sub> = 25 °C I <sub>F</sub> = 2.0 A, T <sub>A</sub> = 25 °C		395 445	mV mV

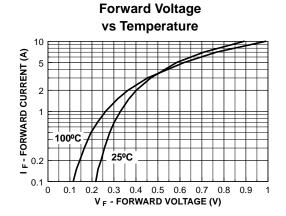
<sup>\*</sup>Pulse Test: Pulse Width ≤ 300 μs, Duty Cycle ≤ 2.0%

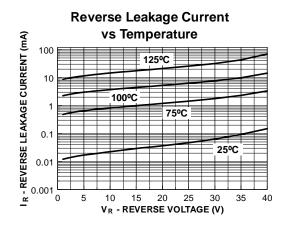
<sup>\*\*</sup>Device mounted on FR-4 PCB 0.013 mm.

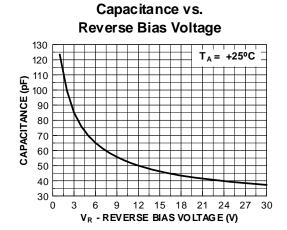
### **Schottky Power Rectifiers**

(continued)

### **Typical Characteristics**







### **TRADEMARKS**

The following are registered and unregistered trademarks Fairchild Semiconductor owns or is authorized to use and is not intended to be an exhaustive list of all such trademarks.

ACEX<sup>TM</sup> ISOPLANAR<sup>TM</sup>
CoolFET<sup>TM</sup> MICROWIRE<sup>TM</sup>

CROSSVOLT<sup>TM</sup> POP<sup>TM</sup>

E<sup>2</sup>CMOS<sup>™</sup> PowerTrench<sup>™</sup>

FACT<sup>TM</sup> QS<sup>TM</sup>

 $\begin{array}{lll} \mathsf{FACT} \ \mathsf{Quiet} \ \mathsf{Series^{\mathsf{TM}}} & \mathsf{Quiet} \ \mathsf{Series^{\mathsf{TM}}} \\ \mathsf{FAST}^{\otimes} & \mathsf{SuperSOT^{\mathsf{TM}}}\text{-}3 \\ \mathsf{FASTr^{\mathsf{TM}}} & \mathsf{SuperSOT^{\mathsf{TM}}}\text{-}6 \\ \mathsf{GTO^{\mathsf{TM}}} & \mathsf{SuperSOT^{\mathsf{TM}}}\text{-}8 \\ \mathsf{HiSeC^{\mathsf{TM}}} & \mathsf{TinyLogic^{\mathsf{TM}}} \end{array}$ 

#### **DISCLAIMER**

FAIRCHILD SEMICONDUCTOR RESERVES THE RIGHT TO MAKE CHANGES WITHOUT FURTHER NOTICE TO ANY PRODUCTS HEREIN TO IMPROVE RELIABILITY, FUNCTION OR DESIGN. FAIRCHILD DOES NOT ASSUME ANY LIABILITY ARISING OUT OF THE APPLICATION OR USE OF ANY PRODUCT OR CIRCUIT DESCRIBED HEREIN; NEITHER DOES IT CONVEY ANY LICENSE UNDER ITS PATENT RIGHTS, NOR THE RIGHTS OF OTHERS.

#### LIFE SUPPORT POLICY

FAIRCHILD'S PRODUCTS ARE NOT AUTHORIZED FOR USE AS CRITICAL COMPONENTS IN LIFE SUPPORT DEVICES OR SYSTEMS WITHOUT THE EXPRESS WRITTEN APPROVAL OF FAIRCHILD SEMICONDUCTOR CORPORATION. As used herein:

1. Life support devices or systems are devices or systems which, (a) are intended for surgical implant into the body, or (b) support or sustain life, or (c) whose failure to perform when properly used in accordance with instructions for use provided in the labeling, can be reasonably expected to result in significant injury to the user.

 A critical component is any component of a life support device or system whose failure to perform can be reasonably expected to cause the failure of the life support device or system, or to affect its safety or effectiveness.

### **PRODUCT STATUS DEFINITIONS**

#### **Definition of Terms**

Datasheet Identification	Product Status	Definition
Advance Information	Formative or In Design	This datasheet contains the design specifications for product development. Specifications may change in any manner without notice.
Preliminary	First Production	This datasheet contains preliminary data, and supplementary data will be published at a later date. Fairchild Semiconductor reserves the right to make changes at any time without notice in order to improve design.
No Identification Needed	Full Production	This datasheet contains final specifications. Fairchild Semiconductor reserves the right to make changes at any time without notice in order to improve design.
Obsolete	Not In Production	This datasheet contains specifications on a product that has been discontinued by Fairchild semiconductor. The datasheet is printed for reference information only.